

# Office of the Registrar

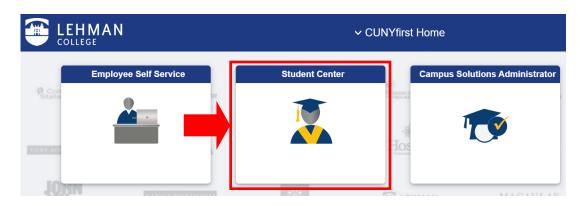
# How to View Your Final Grades in CUNYfirst 9.2

## **Student Instructions**

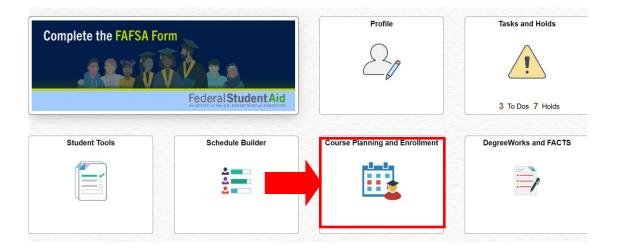


### HOW TO VIEW YOUR FINAL GRADES IN CUNYFIRST

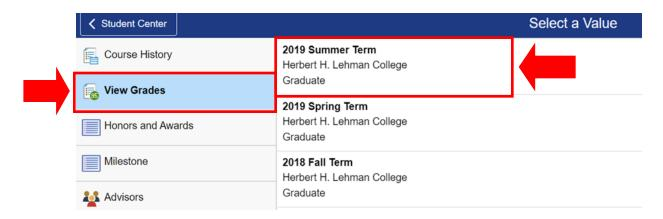
 Log onto <u>CUNYfirst</u> and from your <u>CUNYfirst Home</u> Page, click on the "Student Center" tile



2. Click on the "Course Planning and Enrollment" tile in your Student Center.



3. Click on "**View Grades**" and select the respective term in which you would like to view your final grades (i.e. 2022 Spring Term)



4. If your final grade was posted, the respective letter grade will be posted under "Grade"

### **View Grades** Term GPA > **Cumulative GPA** > 3 rows Class Units Grading Grade **Grade Points EDL** 806 4.00 A-14.800 Graduate Letter Grades > **EDL** 807 16.000 4.00 **Graduate Letter Grades** Α **EDL 810** 1.00 Α 4.000 Graduate Letter Grades (Including SP) >

5. If your final grade was not posted, the "Grade" and "Grade Points" section will be blank.

