







Department of Chemistry, Hostos Community College of the City University of New York Department of Chemistry, Lehman College of the City University of New York, 250 Bedford Park Blvd. W. Bronx, NY 10468

L-alanine BACKGROUND INFORMATION • 186Re and 188Re have already been used in radio-labeled peptides for targeted radiotherapy. These • Peptides are convenient for drugs design because they can penetrate the tissues rapidly and clear the body as fast. Moreover, peptides exhibit low antigenicity, they can be produced in short sequences and can be synthesized and modified easily and at relatively low cost. EXPERIMENTAL DETAILS **TARGETTING VECTOR:** Kaiser Test Deprotect Wash Resin Takes the chelate to the Peptide Synthesis Kaiser Test Vashing station protecting the res cancer cells i.e. an antibody Activate & Couple **Resin is Cleaved** Cocktails 1 & 2 **Activate the First Amin STEP1: Deprotecting the Resin** • Make a 40 % piperdine in DMF solution Pass the solution over the column for 15min • Wash the resin using 20 ml of DMF and Methanol Deprotection Carboxylic ac On the resin **Activated Ester: Coupling of** HBTU: Activator **HOBt:** Limits racemizatio STEP 4: Cleave the resin • Transfer dry resin in a vial • Add the cocktail 1 into the dry resin and stir it for 3h • Precipitated the solution in 150 ml of cold diethyl ether • Filter the mixture and add cocktail 2 to the filtrate • (repeat the process and get the second filtrate)

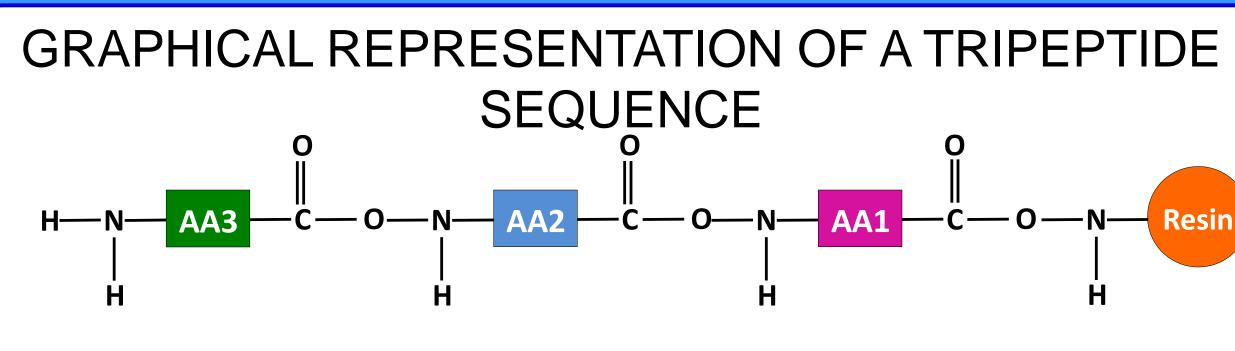
- Cancer is the second leading cause of mortality in the U.S.
- radioactive metals have shown favorable energy emission and decay properties.

EXPERIMENTAL BIG PICTURE

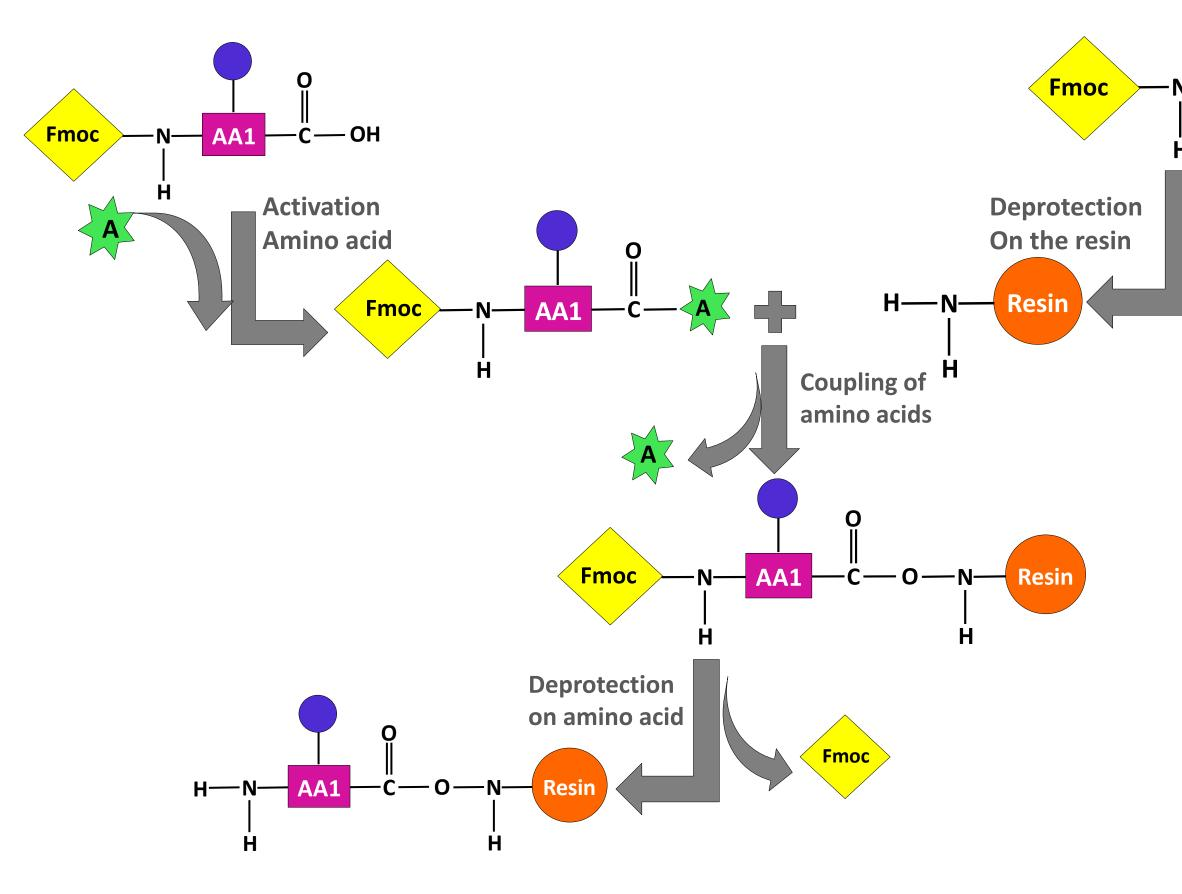
CHELATE: Contains radioactive metal

LINKER

Synthesize tri-peptides as chelates to investigate the features that bind to and stabilize Rhenium-188 as the radioactive metal in a targetted radiotherapeutic drug for the treatment of cancer.



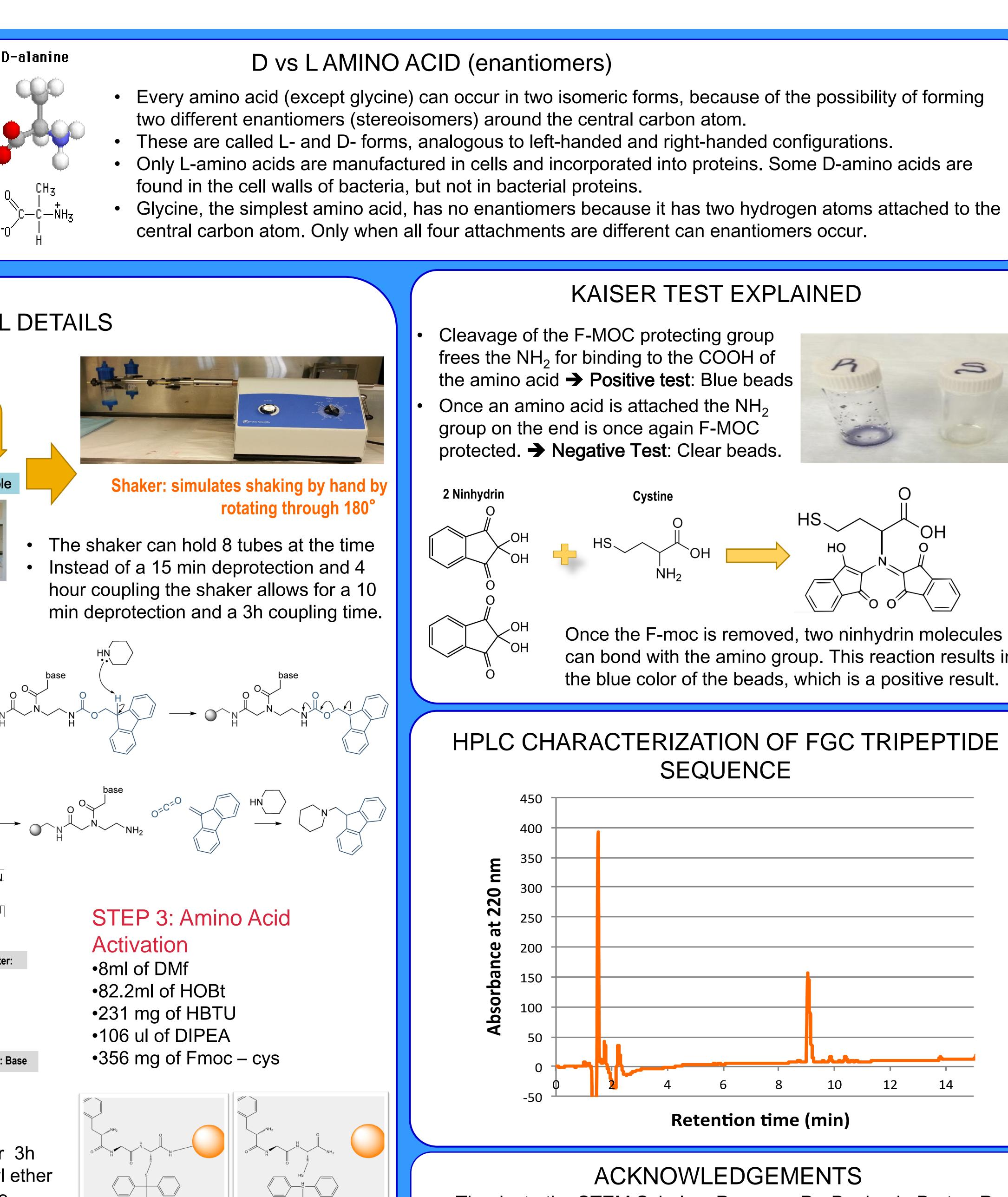
SOLID PHASE PEPTIDE SYNTHESIS



Bronx STEM Scholars Program

Re^vO Tripeptide Sequences using D-amino Acids: Models to understand the structure and binding of ¹⁸⁸Re radiotherapeutic agents

Gladys Gutierrez, Ordy Gnewou, Alrasheed Althour, Donna McGregor, Gustavo Lopez



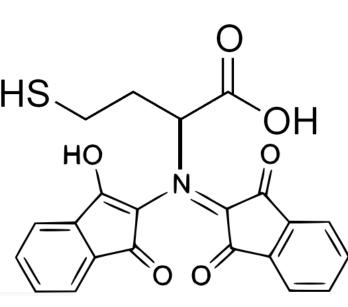
• Separated the peptide from the resin using a minimum amount of water





BRONX





Once the F-moc is removed, two ninhydrin molecules can bond with the amino group. This reaction results in

Thanks to the STEM Scholars Program, Dr. Benjamin Burton-Pye from Hunter College, Professor Neal Phillip from BCC and Assistant Dean Felix Cardona from Hostos