

Office of the Registrar

iDeclare

Student Instructions

Welcome to iDeclare, the electronic Declaration of Academic Plan and/ or Sub-Plan process. iDeclare allows you to initiate a request to declare, drop, or change your Academic Plan (major) and/or subplan online. The process for the request to change or acquire a major is subject for review by the appropriate departmental advisor for approval and processing.

Once you submit your iDeclare request, check "STATUS", located in the iDeclare main menu in Lehman 360.

*To access iDeclare, you must register your Lehman College account. Instructions are on page 6.

HOW TO INITIATE AN IDECLARE REQUEST


1. From the Lehman College home page, click "LOGIN" and select "LEHMAN 360"

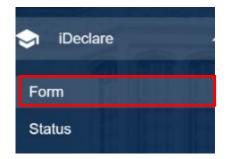


- 2. Enter your Lehman Account credentials:
- A) FirstName.LastName*
- B) Password
- New Freshmen, Transfer and Graduate students who have not registered (claimed) their Lehman Accounts: Follow instructions on page 6 and return to Step 2
- Continuing Students: Login using your Lehman Account credentials.

*Note: In some cases, your Lehman Account username will be followed by a digit in the format of firstname.lastname#, where # is your assigned digit.

3. From the 360 Dashboard, click on "iDeclare" and select "Form".





4.To start, click **PROCEED TO FORM.**

Your information will be auto-populated



For Undergraduate students, <u>click here</u> for instructions For Graduate students, <u>click here</u> for instructions

HOW TO INITIATE AN IDECLARE REQUEST: UNDERGRADUATE STUDENTS

5. Declaring your Academic Plan*

- If you are undeclared, the "FIRST MAJOR" option is pre-selected from the drop down menu; click "ADD FIRST MAJOR"
- If you already declared a major, select the appropriate options available

(The option(s) available are based on the academic data that exist on your CUNYfirst record)

*For Second Degree Students (students who are entering Lehman and previously earned a Bachelor's Degree):

Enter your intended career goals (required field)

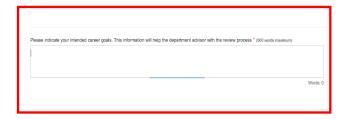
*Students who need to follow updated major requirements (i.e. "Re-Declare" their major):

- Select the appropriate Major or Minor from the drop down menu
- Click the "RE-DECLARE" option for your major. You will be prompted to confirm if the major is correct.
- If the your major is correct, select "YES" and proceed to Step 8. If your major is incorrect, select "NO". An alert message will appear, prompting you to submit the iDeclare request as a change

*Students who need to change their major:

- Select the appropriate Major or Minor from the drop down menu
- Click the "Change" option for your major.









- 6. Select the Department & Academic Plan
- Select the department in which the Academic Plan is offered, then select the Academic Plan.
- If the Academic Plan as a Sub-Plan (Track, Concentration or Specialization), you must select one accordingly to proceed.

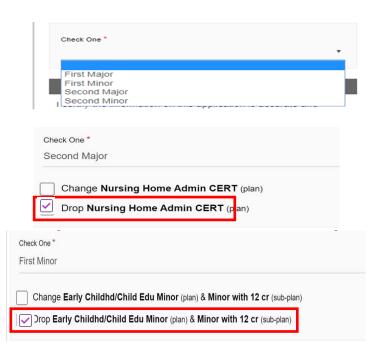


8. Dropping your Academic Plan*

- If you are undeclared or if you have only one major declared, you can not use this feature.
- Select the major you intend to drop (i.e.
 "SECOND MAJOR") from the drop down menu;
 and click the check box beside "Drop"
- Please review your choices to be sure you are dropping the major your are intend on dropping. Review your options and please select the one that is appropriate.

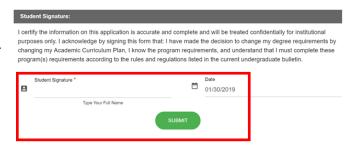
(The option(s) available are based on the academic data that exist on your CUNYfirst record)

* All students are required to have at least have one major on file. If you have only one major and need to change your major, please refer back to step 5 and 6.



9. Complete the Request

 To finalize your request, type your first and last name in the field provided and click "SUBMIT".



Congratulations! You have successfully submitted your iDeclare request.

FAQs can be found here

HOW TO INITIATE AN IDECLARE REQUEST: GRADUATE STUDENTS



PLEASE CONSULT WITH YOUR GRAUATE PROGRAM ADVISOR BEFORE INITATING YOUR REQUEST!



5. Changing your Graduate program*

- Please select the Request type for the action you are taking on your current or DESIRED graduate program.
- Select the appropriate department your desired graduate program belongs to
- Select your program you wish to change, update, or modify



*Note- Graduate Program Request types:

• Change Graduate Plan/ Sub Plan- Use this option if you are changing from your current program to a completely different program (the program could be in another school or another department within the school)

(i.e. From: ENG-MSED > SPED-MSED <u>OR</u> SPED-MSED > SPETE-MSED)

• Change Track, Sequence, Option or Extension— Use this option if you intend to change a Track, Sequence, Option or Extension (Advanced Certificate) within your current program or changing your Advanced Certificate program

(i.e. From: ECEBI-MSED, Sequence 2 > ECEBI-MSED, Sequence 4 **OR**CESC-MSED, BECRITI-ADVCRT > CESC-MSED & BCE-ADVCRT)

• Add Track, Sequence, Option, or Extension – Use this option if you are keeping your existing program but want to add a Track, Sequence, or Option that already exist in your current program

(i.e. SPED-MSED > SPED-MSED, SEDU)

Add Certificate or Extension

— Use this option if you intend to keep your current program AND want an additional Advanced Certificate/ Extension

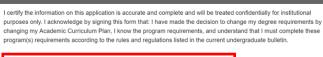
(ie. CESC-MSED > CESC-MSED & BCE-ADVCRT)

• Remove Certificate or Extension— Use this option if you intend to keep your current program BUT want to remove your current Advanced Certificate/ Extension

(ie. CESC-MSED & BCE-ADVCRT > CESC-MSED)

6. Complete the Request

 To finalize your request, type your first and last name in the field provided and click





Congratulations! You have successfully submitted your iDeclare request.

New Freshmen, Transfer and Graduate students who have not registered (claimed) their Lehman Accounts:

From Lehman 360 login, select the "Click Here" link below LOG IN to access the Lehman College Password Manager.

- 1. Select "Register Your Lehman Account"
- 2. Enter your:

Lehman Account Username: "FirstName.LastName*"

*Note: In some cases, your Lehman Account username will be followed by a digit in the format of firstname.lastname#, where # is your assigned digit.

Lehman Account Default Password:

- The initial of your first and last name in upper case letters (i.e. Jane Doe = JD)
- Followed by the year and month of your birth in the format "YYYYMM"
- Followed by the 4th and 5th digits of you CUNYfirst EMPLID (i.e. 12345678)
- 3. Register your security questions and click "SUBMIT"
- 4. Return to Lehman 360 login to enter your newly registered (claimed) Lehman Account credentials.

Frequently Asked Questions

What Happens Next?

- Your request will be forwarded to the respective Department for approval.
- If your request is approved, it will be processed by the Office of the Registrar.
- If you have a hold due to declaring a major, it will be released from your academic record

How do I check the status of my submitted iDeclare request?

• Login to iDeclare and click "STATUS" located in the iDeclare main menu in Lehman 360.

OR

• Contact the department to inquire about the status of your request.

If my request is still pending, what can I do?

- If your request is still pending, you can contact the department to inquire about the status of your request.
- Do not submit a duplicate request; it delays the approval process and increase processing times.